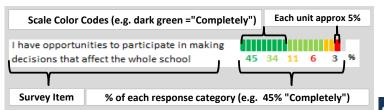
SENN HS

HOW TO READ THIS REPORT



RESPONSE RATE

My School's Response Rate

- 26%
- Results not reported for schools with a response rate less than 25%.
- · Response rate estimated by dividing the school's April 2019 enrollment by total number of children parents report having at the school.

SCHOOL RECOMMENDATION

How likely are parents to recommend this school, on a scale of 1 to 10?

My School's Average Score

8.1

%

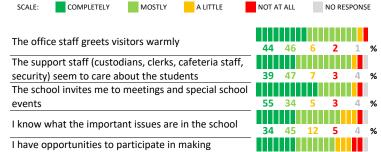
%

34 33 **14 14**

SCHOOL COMMUNITY

My School's Score	48	NEUTRAL
-------------------	----	---------

How much do you agree with the following statements about your child's school?



PARENT-TEACHER PARTNERSHIP

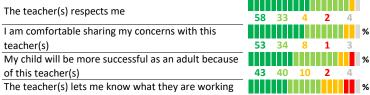
decisions that affect the whole school community

My School's Score	39	WEAK
1414 2611001 2 26016		VV E/ 111

How much do you agree with the following statements about your child's

teacher	?





The teacher(s) lets me know what they are working

The teacher(s) contacts me personally to discuss my child (strengths, weaknesses, etc.) The teacher(s) provides suggestions for how to

School ID - 609730 Network - Network 14

MEASURE SCORES

 Scores are calculated by aggregating the response items in that measure, giving more weight to those reponse items that are harder to agree with.

• Because schools are compared to other schools in the district, performance may be labeled "weak" despite having a majority of positive responses to individual items.

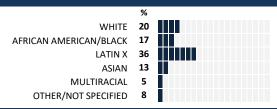
SCORE SCALE

80-100 VERY STRONG STRONG

NEUTRAL 20-39 WEAK

0-19 VERY WEAK

SURVEYED PARENT RACE



SCHOOL SAFETY

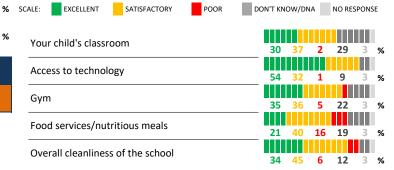
How much do you agree with the following statements about your child's school ?

SCALE: COMPLETELY MOSTLY A LITTLE	NOT AT ALL	NO RE	SPONSE	:
My child is safe going to and from school	45 42	7 2	4	%
My child is safe at school	45 44	6 2	4	%
My child feels like they are part of a community at				
this school	44 39	10 3	4	%
My child's social and emotional needs are met at				
this school	38 44	12 2	4	%
Bullying is NOT a problem at this school				
bullying is two i a problem at this school	28 33	20 13	5	%

QUALITY OF FACILITIES

My School's Score	48	NEUTRAL
-------------------	----	---------

How would you rate the quality of the following facilities at your **school**?



ADDITIONAL ITEMS

How much do you agree with the following statements?			
SCALE: COMPLETELY MOSTLY A LITTLE	NOT AT ALL NO RESPONSE		
The school's policies and programs reflect the			
diversity of the families in the community	41 45 10 3 1 %		
Students and parents are treated fairly regardless			
of social or cultural background	47 43 6 2 3 %		
There are many different ways I can be involved			
with the school	43 40 11 5 2 %		



support my child in school